

Term 6 Week 3

Friday 19th June

Executive Headteacher: Mr James Procter Emails: office@chiddingly.e-sussex.sch.uk office@easthoathly.e-sussex.sch.uk nurseryadmin@easthoathly.e-sussex.sch.uk office@st-maryhartfield.e-sussex.sch.uk



What another fantastic week we've had! Despite the weather, which really cannot seem to make up its' mind at the moment, the children are enjoying practising for our Virtual Sports Day next week and working hard on various different projects. The children continue to blow us all away with their resilience and positive attitudes, and it's been brilliant to see even more smiling faces around the schools this week.

Another huge well done to the children working at home as well - you've been just as busy this week, producing some super work and you should all give yourselves a big pat on the back. Thank you to all across the Federation community for continuing to be so patient and supportive during this tricky time and we wish you all a fun and relaxing weekend.

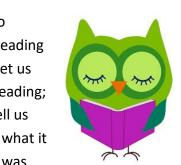
Pioneer Federation Senior Leadership Team.

was

Reading

Whether for fun or to expand knowledge, reading is the way forward. Let us know what you are reading; write a synopsis to tell us





about and what you thought of it. Keep in touch!

Help Required at East Hoathly:

Top Tips for the Week:

- Check your emails for information on our 'Virtual Sports Day'
- Send us information about a book you have read so that we can share with others.
- If you are at home, send in a selection of work - perhaps you will get a certificate!
- Please remember the <u>**2m rule**</u> when dropping off or collecting from school. Thank you.

Mr Herdman has sourced a free playhouse from a teacher at one of his other schools which we would like to freshen up and then install in our new look nursery outside area. Mr Herdman has already taken the playhouse down and into manageable bits but was unable to fit it safely on his car. The playhouse is currently in Newhaven and before being taken down the measurements were depth 150cm, width 212cm and height 220cm. If there is anyone who has a large van or trailer who would be wiling to go and pick this up and deliver it to the school we would be very grateful. Please could you email the East Hoathly school office if you are able to do this.

Many thanks.

Chiddingly Primary School Tel: 01825 872307

East Hoathly CE Primary School Tel: 01825 840247 Website: www.pioneerfederation.co.uk

Reception - St Mary's

This week, Maple Class were thinking about how to look after their environment.

After reading the story of 'Dinosaurs and All That Rubbish', they set out with gloves and a bin to collect all the rubbish around the school playground.

They were brilliant at tidying and then came and made a poster to help themselves and others remember why it is important to keep our world tidy.

poot the rubish in the bin it is not 200 d for The Wewld.

Reception - East Hoathly

This week, reception have been exploring the 'Snail and the Whale'. We made our own super snails, spirals on the playground and even created some sparkly springy spirals. We had lots of fun going on snail hunts around the playground and collecting other bugs for a mini bug hotel and making our

own houses on the laptops.



Reception - Chiddingly

Oak Class have been finding out and experimenting with floating and sinking this week. We have been predicting whether we think items would float or sink, then testing our predictions to see if we were right.

As there are 9 children in our class, we have also done lots of problem solving with adding and subtracting different amounts to 9, using our fingers and other equipment. We found out that more children have home packed lunches than school ones and that if we count carefully we will get the right answer.



Chiddingly Primary School Tel: 01825 872307 East Hoathly CE Primary School Tel: 01825 840247 Website: www.pioneerfederation.co.uk

Key Workers - St Mary's

The Key Worker bubble seems to be growing day -by-day this week. We have been being very creative in our subjects designing Roman temples, amphitheaters and aqueducts and even making fish to swim in them! We also got to travel to the Croft for an extra tennis session with Miss Hare!








Key Workers - East Hoathly

The Key Worker children



have designed their own Roman villas and created stain glass windows for



windows for a synagogue.

Charlie, Ewan and William also enjoyed making mug cakes!



Key Workers - Chiddingly

The Key Worker group have been very busy learning this week! They have loved making shields for their topics – enjoy our



photos! All the children have been very successful with maths too - we have been very impressed with how independent and determined they have

been with the reasoning problems. Holly and Maxwell really enjoyed making 3D shapes



using straws and blue tack too! They have also worked hard on learning the



spelling patterns for this term; some children have been able to spot their spellings when reading! Well done!

Chiddingly Primary School Tel: 01825 872307 East Hoathly CE Primary School Tel: 01825 840247 Website: www.pioneerfederation.co.uk



Chiddingly Primary School Tel: 01825 872307 East Hoathly CE Primary School Tel: 01825 840247 Website: www.pioneerfederation.co.uk

We continue to have fabulous photos sent in showing the wonderful things you are doing at home:



Hector with his beautiful Butterfly mobile that he made as part of his science subject - a lovely Red Admiral Butterfly. Well done, Hector!

Molly has been busy building a Viaduct bridge! Well done, Molly!





Chiddingly Primary School Tel: 01825 872307 From Amelia: "Mummy and I made a supercool amphitheatre".

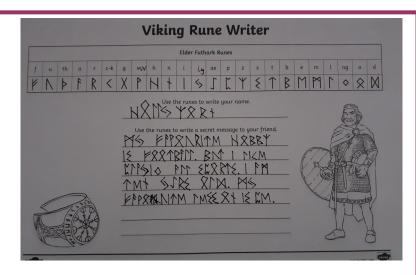
"Next we're going to add the gladiators!" Well done, Amelia!



East Hoathly CE Primary School Tel: 01825 840247 Website: www.pioneerfederation.co.uk

Fabulous photos sent in showing the wonderful things you are doing at home:

This week Holly has continued with her maths book every day. She just has one review exercise left and then she has completed the book. She didn't have very much prior knowledge of transformations of shapes, or mean, median, mode and range, so we have added those to our list of topics to look at in more depth.



She has also done some work on Vikings; the PowerPoint called Lesson 2, writing a message using runes, and making a long boat.

Holly also finished her football letter.

Well done, Holly!

All of the answers are been and the Great become king? ADG1. What was the last remaining Anglo-Saxon kingdom in AD 878? West When did King Alfred the Great become king? ADG1. What happened when the Vikings invaded Wessex in AD 878? What happened with the Great become king? ADG1. What happened at the Battle of Edingtom? The vikings its are default. Who was Guthrum? A king (she viking leder of the wild of dingtom). When did King Alfred agree a treaty to divide up land with the vikings? ADG2. What was Danelaw? Northern and eastern Contamilia bit the vikings? York When did Athelstan become king? ADG2. What was the Battle of Brunanburh? ADG3?

Task Two – A comparison

Complete the table with what you think are the 5 most significant events during each king's reign and then answer the two reflection questions... King Alfred the Great Reigned: AD 871 - 899 1. He defeaded the vikings at the battle of Given in AD816. 2. He nucle a balsole correct of balant in AD816. 3. He bilk Welldefended Sellemunt in solven England approximate 4. He had a harry. 5. He clarkished a correct of lawls. 5. He clarkished a correct wave about tactics (by forming links to inported britain's standing) Who do you think was the greater king and why? Alfred the great because 1 think the two kings or army. Your believes the work important they then.



Chiddingly Primary School Tel: 01825 872307 East Hoathly CE Primary School Tel: 01825 840247 Website: www.pioneerfederation.co.uk

Fabulous photos sent in showing the wonderful things you are doing at home:

This week, Emily has made a bare foot trail in the garden with her sisters, conducted a survey and made a bar chart to show her results and did a blindfolded taste test with her sisters to see what they could identify. Well done, Emily!














Esrah and her Daddy have been busy this week making a Roman amphitheatre. She has also been learning all about teeth.



Well done, Esrah!

Chiddingly Primary School Tel: 01825 872307 East Hoathly CE Primary School Tel: 01825 840247 Website: www.pioneerfederation.co.uk

Assembly - St Mary's



We enjoyed another fabulous 'virtual' Assembly at St Mary's this week when Mr Procter joined us to have a look at the wonderful work we have been completing.


Year 1 led us in our singing with beautiful voices and very well learnt actions when we all joined in Miss Hare's favourite assembly song - It's a Beautiful World!

Assembly - Chiddingly

Another brilliantly enjoyable assembly at Chiddingly this week! We heard about so much learning that has been going on across the school. Oak class shared their science investigation into floating and sinking and Annie showed us how she knows whether numbers are odd and even – she used blocks to help her to explain it to us. Year 6 children told us all




about their exciting Vikings topic- Chloe read us a part of her Viking Adventure story (whilst wearing



her Viking helmet!) and Noah showed us some really creative 3d models of Mosques which he had learnt about during RE this week.

Year 1 children then showed us what they have been up to – sewing colourful dragons onto paper plates and writing poems about them. Lilly read her poem to us and celebrated the Head Teacher's Award that she had been given for her hard work. Jake and

Skooter also shared the wonderful artwork being created – a fabulous 'Under the Sea' collage and a beautiful creation of a bird using real feathers that the class had found on the field.



Finally, we heard from Mrs Cousens' group – every child had a piece of wonderful learning to share – from writing, maths and Roman villa designs, to DT swords and shields, Celtic knot designs and great progress in handwriting.

After a sing-a-long to 'Million Dreams' (one of our favourites!) we shared certificates in each classroom for outstanding learning and using our learning powers, and then heard from the grown-ups for their 'Moments of the Week'. These included seeing the children thrive during outside learning, watercolour painting by the school pond, observing children achieving individually and as groups, and some great PE sessions - it sounds like Year 1 are going to be the champion Hockey players of the future! Not quite so successful in Y6 PE, however, as their moment of the week was when Miss Webb managed to catch Chloe out in rounders, despite being on the same team! We finished off with a big smile and wave to our friends on the screen and look forward to our next assembly soon!

Chiddingly Primary School Tel: 01825 872307 East Hoathly CE Primary School Tel: 01825 840247 Website: www.pioneerfederation.co.uk

And finally:

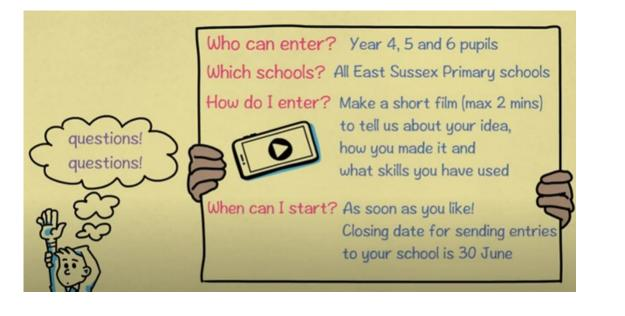
The Primary Careers Hub have launched a competition based on a plastics challenge for Year 4, 5 and 6. Watch the video to find out more! <u>https://www.youtube.com/watch?v=GC9thZ_aVg4</u> Could you make a video about plastics?

Why not join in and have a go! Entries need to be sent by 30th June



Invent a new way to reuse plastics REDUCE (bags, bottles and containers) REUSE

REDUCE REUSE RECYCLE REPURPOSE



Chiddingly Primary School Tel: 01825 872307 East Hoathly CE Primary School Tel: 01825 840247 Website: www.pioneerfederation.co.uk